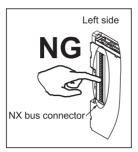
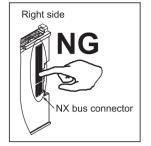
#### Do not touch the NX bus connector





2210479-3G

# OMRON NX series INSTRUCTION SHEET

© OMRON Corporation 2013-2015 All Rights Reserved.

## **Precautions for Compliance with UL Standards and CSA Standards**

Notice to Users of the NX series components in USA and Canada

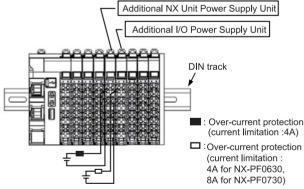
Please use the following installation information instead of the general information in the instruction manuals in order to use the product under certified conditions of UL and CSA when the product is installed in the USA or Canada. These conditions are required by NFPA 70, National Electrical Code in the USA and the Canadian Electrical Code. Part I in Canada and may vary from information given in the product manuals or safety precautions. Make sure that information written in this document are delivered to the final user of the product.

### Environment

Surrounding Air Temperature:55°C

## Current restrictions from power supply connector

The external power supply must be an isolated DC source. It must be equipped with an over-current protection with current limitation.



# Applicable wire size for Unit power source and IO power source terminal

Current limitation	Type	Strip length	Conductor surface
4A max.	Solid/Strand	9mm	Plated
Exceeds 4A	Strand	9mm	Plated

Do not use ferrule terminals. Insert the strand or solid wire directly into the holes on the terminal block.

Please select wire sizes suitable for rated current.

Wire size	Current (MAX)	
AWG 24	2A	
AWG 22	3A	
AWG 20	5A	
AWG 18	7A	
AWG 16	10A	

### Compliance with Class I Division 2 Hazardous Location:

Input and output wiring must be in accordance with Class I Div.2 wiring methods and in accordance with the authority having jurisdiction.


- 1. This equipment is suitable for use in Class I, Div.2, Group A, B, C, D
- or Non-Hazardous Locations Only.

  WARNING: Explosion Hazard Substitution of Components may Impair Suitability for Class I, Div.2.

  WARNING: Explosion Hazard Do not Disconnect Equipment Unless

  WARNING: Explosion Hazard Do not Disconnect Equipment Unless
- Power Has Been Switched off or the Area Is Known to Be Non-Hazardous
- 4. This device is open-type and is required to be installed in an enclosure suitable for the environment and canonly be accessed with the use of a tool or key.
- 1. Cet equipement convient a l'utilisation dans des emplacements de Classe I, Division 2, Groupes A, B, C, D, ou ne convient qu'a l'utilisation dans des endroits non dangereux.
- 2. AVERTISSEMENT: Risque d'explosion La substitution de composants peut rendre ce materiel inacceptable pour les emplacements de Classe I, Division 2.
  3. AVERTISSEMENT: Risque d'explosion Avant de debrancher
- l'equipement, couper le courant ou s'assurer que l'emplacement est designe non dangereux.
- 4. Ce dispositif est de type ouvert et doit etre installe dans un coffret adapte a l'environnement et auquel on ne pourra acceder uniquement au moyen d'un outil ou d'une cle.

### Direction for installation Vertical only.



## Conformance to EU Directives

This product is EMC-compliant when assembled in PLC system or Machine Automation Controller. To ensure the EU Directive conformance of customer's machinery or equipment in which the product is incorporated, be sure to observe the following precautions.

- 1. This product is defined as an in-panel device and must be installed within a control panel.
- 2. Reinforced insulation or double insulation must be used for the DC power supply connected to the DC power supply unit, communication unit, and I/O unit.
- 3. This product complies with the common emission standard (EN61131-2, EN61000-6-4) with regard to EMI. For the radiated emission requirement (10-m regulations), in particular, please note that the actual emission varies depending on the configuration of the control panel to be used, the connected devices, and wiring methods. Therefore, the customer must confirm the EU Directive conformance of the overall machinery or equipment by themselves, even if this EU conforming product is used.

This is a class A product. In residential areas it may cause radio interference, in which case the user maybe required to take adequate measures to reduce interference.

# OMRON

OMRON Corporation (Manufactu Shiokoji Horikawa, Shimogyo-ku, Kyoto, 600-8530 Japan Tel: (81)75-344-7109 Fax: (81)75-344-7149

Regional Headquarters OMRON EUROPE B.V. (Importer in EU) Wegalaan 67-69, NI -2132 JD Hoofddorn The Netherlands

Tel: (31)2356-81-300

Fax: (31)2356-81-388

#### OMRON ELECTRONICS LLC

2895 Greenspoint Parkway. Suite 200 Hoffman Estates, IL 60169 U.S.A Tel: (1) 847-843-7900 Fax: (1) 847-843-7787

#### OMRON ASIA PACIFIC PTE, LTD. No. 438A Alexandra Road # 05-05/08

(Lobby 2), Alexandra Technopark, Singapore 119967 Tel: (65)6835-3011 Fax: (65)6835-2711

### OMRON (CHINA) CO., LTD.

Room 2211, Bank of China Tower, 200 Yin Cheng Zhong Road, PuDong New Area, Shanghai, 200120 China Tel: (86)21-5037-2222 Fax: (86)21-5037-2200

Note: Specifications subject to change without notice.

Printed in China